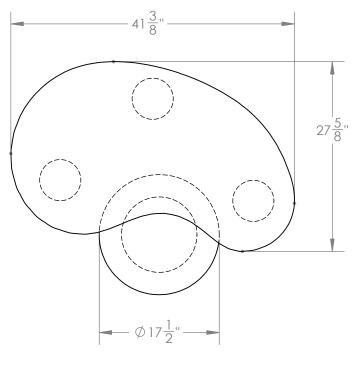
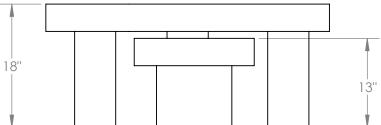
# PUDDLE - BURL, STANDARD







These tables nest perfectly and can be moved individually to suit the space.

**Materials**Wood

**Standard Finishes** 

Maple Burl Veneer

## **Dimensions**

Table 1: 41-3/8" W x 18" H x 27-5/8" D Table 2: 17-1/2" W x 13" H x 17-1/2" D

### **Notes**

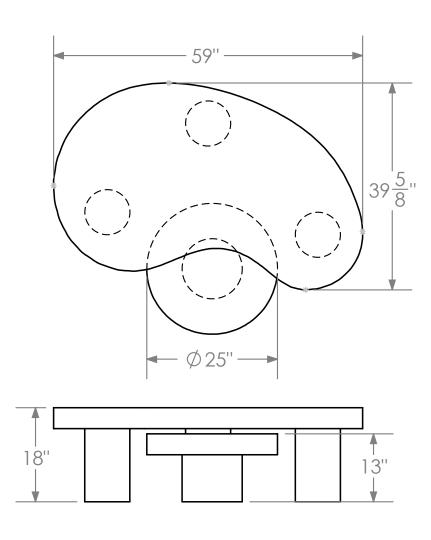
Please inquire for current veneer availability. Available in custom sizes, materials, and shapes, please inquire.

Retail Lead Time \$15,000 8-10 Weeks

Customization Available - please contact us. Weight ~100 lbs (large) ~35 lbs (small)

# PUDDLE - BURL, LARGE





These tables nest perfectly and can be moved individually to suit the space.

MaterialsStandard FinishesWoodMaple Burl Veneer

## **Dimensions**

Table 1: 59" W x 18" H x 39-5/8" D Table 2: 25" W x 13" H x 25" D

### **Notes**

Please inquire for current veneer availability. Available in custom sizes, materials, and shapes, please inquire.

**Retail** Lead Time \$25,000 8-10 Weeks

Customization Available - please contact us. Weight ~150 lbs (large) ~55 lbs (small)